

## Chart of the week - China beats India in 2024



In 2024, central banks cut rates, fiscal policy remained active, and growth stayed resilient. Many assets – especially stocks and precious metals – did very well. Geopolitics mattered a lot for the market narrative. But (apart from gold), it's hard to see much evidence of it in 2024 investment market returns.

Megatrends were important in 2024. The AI theme powered growth stocks to outperform value. And the prospect of tax cuts and deregulation turbo-charged investor confidence in US stocks (so called "US exceptionalism"). That all meant that the US market outperformed Europe massively – by more than 20 percentage points in dollar terms.

And bonds put in a decent performance in 2024, unless you were invested in Brazil or Japan. Even so, stocks outperformed Treasuries and other core fixed income assets in 2024 because the macro backdrop of no recession, rate cuts, and profits resilience was simply more equity-friendly.

Likewise in emerging markets. Bonds performed reasonably well – with India bonds a highlight. But EM stocks outperformed EM bonds, and the performance of Chinese stocks (outperforming India) was noteworthy (see Page 2). From here, the uncertain macro backdrop looks set to persist in 2025. That's likely to translate to periods of elevated volatility in markets and calls on investors to do their homework when it comes to asset allocation.

## **Market Spotlight**

### **Questions for 2025**

In an unusually uncertain macro environment, making forecasts for the year ahead is even tougher than normal. But here are some of the key macro questions we think will feature heavily in investors' minds in 2025...

A key question, of course, is which way the narrative on Fed rates will swing next. Could markets even price a Fed hike? And what would that mean for Treasuries, the dollar, and risk assets? Likewise, how will rising policy and geopolitical uncertainty impact trade, global growth, inflation, and investor risk appetite in 2025? With yields rallying at the long end, and signs of term premium rising too, could "bond market vigilantes" play an influential role in disciplining policy makers this year?

And can US exceptionalism keep on going? Will US consumers keep on spending? Can 2024's market megatrends, like AI, keep on performing? There could be scope for global stock market performance to finally broaden out in 2025, boosting the broader US, European, and Japanese markets. And further policy support in China could be a catalyst to close the valuation discount in Chinese, Asian, and Frontier stocks. **There's certainly plenty for economists and investors to think about at the start of 2025**.

The value of investments and any income from them can go down as well as up and investors may not get back the amount originally invested. Past performance does not predict future returns. For informational purposes only and should not be construed as a recommendation to invest in the specific country, product, strategy, sector, or security. Any views expressed were held at the time of preparation and are subject to change without notice. Any forecast, projection or target where provided is indicative only and is not guaranteed in any way. Diversification does not ensure a profit or protect against loss. Source: HSBC Asset Management. Macrobond, Bloomberg. Data as at 7.30am UK time 10 January 2025.

Bond Yields  $\rightarrow$ 

Exploring recent moves in government bond yields

Japanese Stocks  $\rightarrow$ 

Why Japan's equity market could offer value

China's Outlook →

What future policy meetings could mean for markets



### **Rising yields**

US 10-year US Treasury (UST) yields continued to push higher last week, extending an upward trend that began shortly after the Fed's first rate cut in September. This defies the textbook crunch lower in yields that usually occurs after the Fed starts to lower rates.

Structural, rather than cyclical, factors appear to be driving the sell-off. Activity data have been in line with expectations and the latest core PCE inflation number was on the low side. To some analysts, the move reflects a mix of markets pricing in a higher neutral policy rate, given the resilience of growth; and increasing concerns about US government debt dynamics.

The base case is that some moderation in US growth and inflation allow the Fed to ease 0.50%-1.00% in 2025, limiting the scope for a significant further sell-off in USTs. However, the situation warrants close attention. As well as weighing on growth prospects and raising financial stability risks, **rising UST yields can create problems in other markets**. For example, since early December, the equal-weighted S&P 500 is significantly down, while longer-dated UK gilts have underperformed USTs, reflecting the UK's stretched fiscal position and weak growth.

### Japanese value

Japanese stocks underperformed global peers in dollar terms in Q4 2024. Potential changes in US trade policy, plus the strength of US stocks and the dollar influenced the performance. Domestic forces were also at play, with uncertainty over the timing of Bank of Japan rate hikes.

Yet, the outlook for Japanese stocks is potentially positive for three reasons. First is that Japan continues to shift from prolonged disinflation to reflation, with consensus nominal GDP rising to 3.3% this year. Second, initiatives to boost corporate governance continue, with firms hiking shareholder payouts (dividends and buybacks), leading to fitter balance sheets and higher return on equity (ROE).

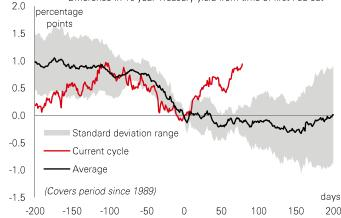
Third, **Japanese valuations have not kept pace**. Not only have price-tobook values lagged the broad rise in ROE, but there has also been a substantial pick-up in dividend yields, which are up by close to 80% over the past decade on a relative basis. During the same period, 12m forward relative price-earnings (PE) ratios have also declined, leaving Japanese stocks trading at 14.5x versus the world on 18x. That could offer a compelling entry point for investors.

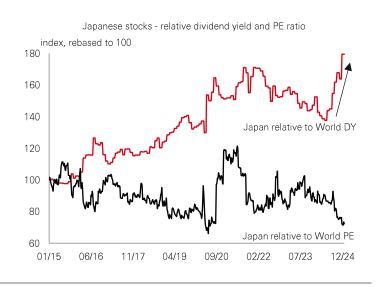
### China caution

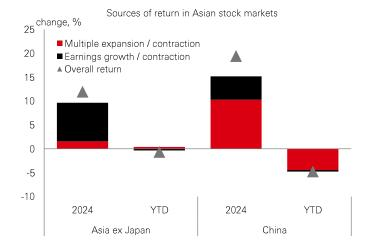
Chinese stocks delivered double-digit gains in 2024, with the market outperforming major regional neighbours like India and South Korea. That was largely driven by a leap in valuations after a fresh round of economic and market stimulus measures last September.

Yet, Chinese markets have been weak of late. Investors are fretting over headwinds ranging from lacklustre domestic demand and geopolitical risks to the strong US dollar and the prospect of tariffs. There is also uncertainty over the timing and scope of further domestic policy support.

On that front, parliamentary sessions in early March could see details on the 2025 growth and fiscal deficit target, the annual bond issuance quota, and other economic and social targets. Officials have already set a pro-growth policy tone for 2025. More demand-side stimulus, further efforts to stabilise the property sector, and structural reforms to rebalance the economy could support the growth outlook. For investors, Chinese stocks continue to trade at a discount despite analysts being optimistic on the profits outlook. Any positive news following the March meetings could boost sentiment and foreign inflows.







Past performance does not predict future returns. The level of yield is not guaranteed and may rise or fall in the future. For informational purposes only and should not be construed as a recommendation to invest in the specific country, product, strategy, sector, or security. Any views expressed were held at the time of preparation and are subject to change without notice. Any forecast, projection or target where provided is indicative only and is not guaranteed in any way. Index returns assume reinvestment of all distributions and do not reflect fees or expenses. Diversification does not ensure a profit or protect against loss. Source: HSBC Asset Management. Macrobond, Bloomberg, Datastream. Data as at 7.30am UK time 10 January 2025.

Difference in 10-year Treasury yield from time of first Fed cut



# Key Events and Data Releases

## This week

Date	Country	Indicator	Data as of	Actual	Prior
Tue. 07 January	US	ISM Services Index	Dec	54.1	52.1
	US	JOLTS Job Openings	Nov	8.10mn	7.84mn
	EZ	HICP, Flash (yoy)	Dec	2.4%	2.2%
Wed. 08 January	US	Fed Governor Christopher Waller Speech	Jan		
	US	FOMC Minutes	Dec		
Thu. 09 January	MX	Headline Inflation (yoy)	Dec	4.2%	4.6%
	CN	CPI (yoy)	Dec	0.1%	0.2%
Fri. 10 January	US	Change in Non-Farm Payrolls	Dec	-	227.0k
	IN	Industrial Production (yoy)	Nov	-	3.5%
	US	Univ. of Michigan Sentiment Index (Prelim)	Jan	-	74.0

US - United States, EZ - Eurozone, MX - Mexico, CN - China, IN - India

## The week ahead

Date	Country	Indicator	Data as of	Survey	Prior
Mon. 13 January	US	2024 Earnings	Q4		
	CN	Trade Balance (USD)	Dec	99.8bn	97.4bn
	IN	CPI (yoy)	Dec	5.3%	5.5%
Tue. 14 January	US	NFIB Index of Small Business Optimism	Dec	100.5	101.7
	US	PPI (mom)	Dec	0.4%	0.4%
Wed. 15 January	US	CPI (yoy)	Dec	2.9%	2.7%
	UK	CPI (yoy)	Dec	-	2.6%
Thu. 16 January	US	Retail Sales (mom)	Dec	0.5%	0.7%
	КО	Bank of Korea Base Rate	Jan	2.75%	3.00%
Fri. 17 January	ID	Bank Indonesia Rate	Jan	6.00%	6.00%
	CN	Retail Sales (yoy)	Dec	3.5%	3.0%
	US	Industrial Production (mom)	Dec	0.3%	-0.1%
	CN	GDP (yoy)	Q4	5.00%	4.6%

### US - United States, CN - China, IN - India, UK - United Kingdom, KO - South Korea, ID - Indonesia

Source: HSBC Asset Management. Data as at 7.30am UK time 10 January 2025. For informational purposes only and should not be construed as a recommendation to invest in the specific country, product, strategy, sector or security. Any views expressed were held at the time of preparation and are subject to change without notice.



A widespread sell-off in core government bonds stifled risk markets amid ongoing uncertainty over US trade policy and the rate outlook. The US dollar continued to strengthen against major currencies. Gilts lagged behind Treasuries and Bunds due to rising UK fiscal concerns, with poor investor demand for the latest 30-year Gilt auction. US equities struggled to make headway ahead of the Q4 2024 earnings season. Europe's Stoxx 50 index began the year on a positive note, but Japan's Nikkei 225 tracked US stocks lower. In other Asian markets, Hong Kong's Hang Seng fell, led by losses in some tech heavyweights on lingering worries over geopolitical tensions. Mainland China's Shanghai Composite also slid, and earnings worries put pressure on India's Sensex. Korea's Kospi index bucked the trend, aided by stronger tech shares. In commodities, gold and copper advanced, while oil remained firm.

#### Important Information

This document has been issued by The Hongkong and Shanghai Banking Corporation Limited (the "Bank") in the conduct of its regulated business in Hong Kong and may be distributed in other jurisdictions where its distribution is lawful. It is not intended for anyone other than the recipient. The contents of this document may not be reproduced or further distributed to any person or entity, whether in whole or in part, for any purpose. This document must not be distributed to the United States, Canada or Australia or to any other jurisdiction where its distribution is unlawful. All non-authorised reproduction or use of this document will be the responsibility of the user and may lead to legal proceedings.

This document has no contractual value and is not and should not be construed as an offer or the solicitation of an offer or a recommendation for the purchase or sale of any investment or subscribe for, or to participate in, any services. The Bank is not recommending or soliciting any action based on it.

The information stated and/or opinion(s) expressed in this document are provided by HSBC Global Asset Management Limited. We do not undertake any obligation to issue any further publications to you or update the contents of this document and such contents are subject to changes at any time without notice. They are expressed solely as general market information and/or commentary for general information purposes only and do not constitute investment advice or recommendation to buy or sell investments or guarantee of returns. The Bank has not been involved in the preparation of such information and opinion. The Bank makes no guarantee, representation or warranty and accepts no responsibility for the accuracy and/or completeness of the information and/or opinions contained in this document, including any third party information obtained from sources it believes to be reliable but which has not been independently verified. In no event will the Bank or HSBC Group be liable for any damages, losses or liabilities including without limitation, direct or indirect, special, incidental, consequential damages, losses or liabilities, in connection with your use of this document or your reliance on or use or inability to use the information contained in this document.

In case you have individual portfolios managed by HSBC Global Asset Management Limited, the views expressed in this document may not necessarily indicate current portfolios' composition. Individual portfolios managed by HSBC Global Asset Management Limited primarily reflect individual clients' objectives, risk preferences, time horizon, and market liquidity.

The information contained within this document has not been reviewed in the light of your personal circumstances. Please note that this information is neither intended to aid in decision making for legal, financial or other consulting questions, nor should it be the basis of any investment or other decisions. You should carefully consider whether any investment views and investment products are appropriate in view of your investment experience, objectives, financial resources and relevant circumstances. The investment decision is yours but you should not invest in any product unless the intermediary who sells it to you has explained to you that the product is suitable for you having regard to your financial situation, investment experience and nevertment objectives. The relevant product offering documents should be read for further details.

Some of the statements contained in this document may be considered forward-looking statements which provide current expectations or forecasts of future events. Such forward looking statements are not guarantees of future performance or events and involve risks and uncertainties. Such statements do not represent any one investment and are used for illustration purpose only. Customers are reminded that there can be no assurance that economic conditions described herein will remain in the future. Actual results may differ materially from those described in such forward-looking statements as a result of various factors. We can give no assurance that those expectations reflected in those forward-looking statements will prove to have been correct or come to fruition, and you are cautioned not to place undue reliance on such statements. We do not undertake any obligation to update the forward-looking statements contained herein, whether as a result of new information, future events or otherwise, or to update the reasons why actual results could differ from those projected in the forward-looking statements.

Investment involves risk. It is important to note that the capital value of investments and the income from them may go down as well as up and may become valueless and investors may not get back the amount originally invested. Past performance contained in this document is not a reliable indicator of future performance whilst any forecasts, projections and simulations contained herein should not be relied upon as an indication of future results. Past performance information may be out of date. For up-to-date information, please contact your Relationship Manager.

Investment in any market may be extremely volatile and subject to sudden fluctuations of varying magnitude due to a wide range of direct and indirect influences. Such characteristics can lead to considerable losses being incurred by those exposed to such markets. If an investment is withdrawn or terminated early, it may not return the full amount invested. In addition to the normal risks associated with investing, international investments may involve risk of capital loss from unfavourable fluctuations in currency values, from differences in generally accepted accounting principles or from economic or political instability in certain jurisdictions. Narrowly focused investments and smaller companies typically exhibit higher volatility. There is no guarantee of positive trading performance. Investments in emerging markets are by their nature higher risk and potentially more volatile than those inherent in some established markets. Economies in emerging markets generally are heavily dependent upon international trade and, accordingly, have been and may continue to be affected adversely by trade barriers, exchange controls, managed adjustments in relative currency values and other protectionist measures imposed or negotiated by the countries with which they trade. These economies also have been and may continue to be affected adversely by economic conditions in the countries in which they trade. Mutual fund investments are subject to market risks. You should read all scheme related documents carefully.

Copyright © The Hongkong and Shanghai Banking Corporation Limited 2025. All rights reserved. No part of this publication may be reproduced, stored in a retrieval system, or transmitted, on any form or by any means, electronic, mechanical, photocopying, recording, or otherwise, without the prior written permission of The Hongkong and Shanghai Banking Corporation Limited.

Issued by The Hongkong and Shanghai Banking Corporation Limited